



#### P/N: AST-SWP07M-60BBSPSA1-abcdeg

Note:

AST= Company name;

SWP07 = Product series, LED WallPack;

M=Medium, 60 = Rating Power;

B= Driver manufacturer, Becky;

B= LED manufacturer, Lumileds;

SP= Diffuser type, Stripe PC;

S= LED Module type, single color;

A= Input Voltage, A=120-277VAC;

1 = Version number;

"a" can be any two letters to represent lamp colors;

"b" can be "S" for Surge-Protective Device provided or blank for not provided;

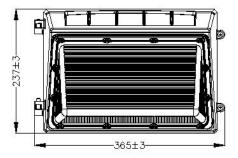
"c" can be "DP" or blank for DC Photocell provided or not;

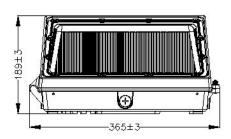
"d" can be "M", "R" or blank for DC Motion Microwave sensor, DC Motion PIR sensor provided or not;

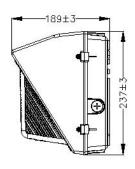
"e" can be any two digits to represent CCT, 40=4000K, 65=6500K;

"g" can be "E" for emergency driver provided or blank for not provided.

### DIMENSIONS







### ADVANTAGE

- UL cUL DLC-V5.1(Premium) certificate.
- ➤ Lumileds2835, high CRI.
- Input voltage120-277VAC .
- Output constant current lever can be adjusted through output cable with 0-10V.
- No UV or IR in the beam.
- Easy to install and operate.
- Energy saving, long lifespan.
- Light is soft and uniform, safe to eyes.
- Instant start, NO flickering, NO humming.
- > Green and eco-friendly without mercury.

#### **APPLICATION**

- Entrance lighting, courtyard lighting;
- Industrial lighting, Outdoor landscape lighting;
- Building, The hotel;
- Wall lighting area and so on.

OBTICAL	Input Power (Tolerance : ±10%)	60W				
OPTICAL	Color Temperature ( Color Tunable )	4000K	4500K	5000K	5700K	6500K





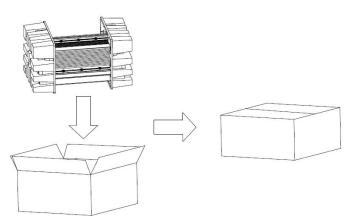
# LED Wallpack Light

	Lumen (Tolerance : -10%)	8800LM	8800LM	8900LM	9000LM	9000LM	
	Efficacy (Tolerance : -3%)	148 LM/W	148 LM/W	149 LM/W	150 LM/W	151 LM/W	
	CRI	>80 <7 Steps (or <7 SDCM) B1-U4-G5 PC					
	Color Consistency						
	BUG						
	Diffuser Type						
	Beam Angle (50%) (Tolerance : ±15%)	105 Degree					
	Input Voltage and Frequency	120-277VAC					
	PF (Tolerance : -3%)	≥0.9					
	THD (Tolerance : +5%) ≤20%						
	Flicker Percent	<50%					
	Driver Brand	Becky					
ELECTRICAL	Driver Model	BQE55-0510-118-PVF-PS					
	Driver Surge protection	L-N:4KV,L/N-PE:6KV					
	Dimming	0-10V dimming standard					
	Sensor Type	Occupancy Sensor					
		Surge-protective Device, Photocontroller, Motion Microwave Sensor,					
	Optional Accessory	Motion PIR Sensor, Emergency					
	LED Brand	LUMILEDS					
	LED Type	SMD 2835					
MATERIALS	LED QTY	342PCS					
WATERIALS	Housing Die-cast aluminum						
	Housing Color	Brown, Black	, or Customize	d			
	Waterproof Rating	WET (IP65)					
	Operating Temperature	-40°C TO 50	℃,Sensor :-25	5℃ TO 50℃ wit	h EM 0℃	TO 50℃	
	Storage Temperature	-40℃ TO 80℃ with EM -20℃TO 85℃					
OTHERS	Operating Humidity	20% - 90% RH					
	Storage Humidity	10% - 95% RH					
	Warranty	5 years warranty with 24/7 operating hours Luminaire lifetime at 25°C.					

# PACKAGE

	Size	Qty / Carton	Net Weight / Carton	Gross Weight / Carton
Outer box	405*295*250MM	1 PC	2.34KG	3.34KG

Tolerance of Carton Size: ±15 MM, Tolerance of Weight: ±10%.





### LIGHT DISTRIBUTION TESTING PARAMETERS

## Luminaire Property

Luminaire Manufacturer:

Luminaire Category:

Lamp Catalog: Number of Lamps:

Luminous Length (mm):

Luminous Height (mm):

Current: 0.497 A Power Factor: 0.992 Luminaire Description:

Lamp Description:

Lumens per Lamp:

Luminous Width (mm):

Voltage: 120.1 V

Power: 59.25 W

### **Photometric Results**

IES Classification: Type IV

Total Rated Lamp Lumens: 8801.7 lm

Efficiency: 100% Upward Ratio: 14%

COrO Intensity: 1668.96 cd Pos of Max. Intensity: H90 V58 Longitudinal Classification: Very Short

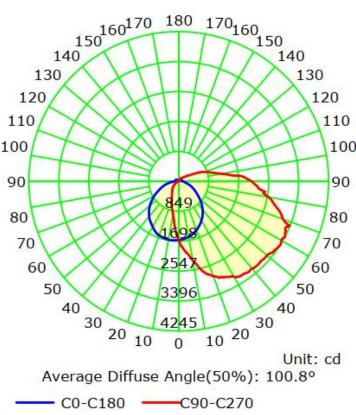
Measurement Flux: 8801.7 lm

Downward Ratio: 86%

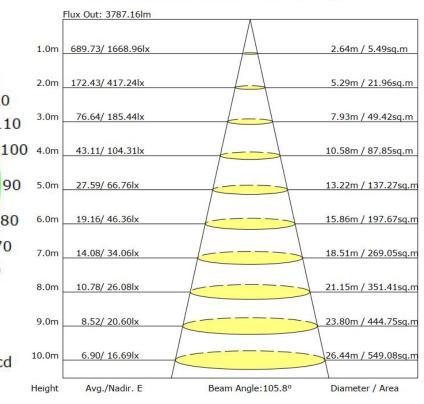
Luminaire Efficacy Rating (LER): 148.60

Max. Intensity: 3396.75 cd

### Luminous Intensity Distribution Curve



#### The Average Illuminance Effective Figure



### NOTICE FOR USER

- Please turn off power before install or change assembly parts.
- > The input voltage and lamps should be matched, after connecting the power line, Please make sure the wiring section is insulated.
- No-professionals, must not install and disassemble the lamps.



# TROUBLE SHOOTINGS

Troubles	Check points
Flickering of the light	Turn off the power and turn on again in 3 minutes.  If same phenomena occur, then call agencies.
Out of working	Please check the connection.